

NON-ISOLATED TYPE DC-DC CONVERTER

MAXIMUM RATINGS (unless otherwise noted, Ta=25°C)

Symbol	Parameter	Conditions	Ratings	Unit
Vin	Input voltage	Between①-③	36	V
Vo	Output voltage	Between⑥-③	25	V
Io	Output current	Between⑥-③	0.3	A
Topr	Operating temperature	No condensation	-20 ~ +70	°C
Tstg	Storage temperature	No condensation	-20 ~ +80	°C

ELECTRICAL CHARACTERISTICS (unless otherwise noted, Vin=24V, Ta=25°C)

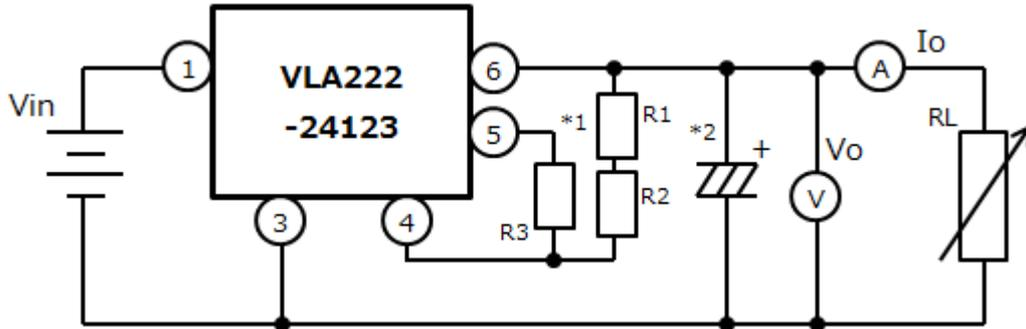
Symbol	Parameter	Conditions	Limits			Unit
			Min.	Typ.	Max.	
Vin	Input voltage	Recommended range (*1)	9(18)	24	36	V
Vo	Output voltage	Io=0.025A ~ 0.3A (*2)	11.4	12.0	12.6	V
			4.75	5.00	5.25	V
			3.14	3.30	3.46	V
Reg-I	Input regulation	Vo=12V: Io=0.3A, Vin=9V ~ 36V	-	-	240	mV
		Vo=5V: Io=0.3A, Vin=9V ~ 36V	-	-	100	mV
		Vo=3.3V: Io=0.3A, Vin=9V ~ 36V	-	-	33	mV
Reg-L	Load regulation	Vo=12V: Io=0.025A ~ 0.3A	-	-	360	mV
		Vo=5V: Io=0.025A ~ 0.3A	-	-	150	mV
		Vo=3.3V: Io=0.025A ~ 0.3A	-	-	99	mV
Vp-p	Ripple voltage	Vo=12V: Io=0.3A (*3)	-	-	600	mV
		Vo=5V: Io=0.3A (*3)	-	-	250	mV
		Vo=3.3V: Io=0.3A (*3)	-	-	215	mV
η	Efficiency	Vo=12V: Io=0.3A, Vin=24V	-	84	-	%
		Vo=5V: Io=0.3A, Vin=24V	-	72	-	%
		Vo=3.3V: Io=0.3A, Vin=24V	-	64	-	%

(*1) When output voltage is over 6V, minimum Input voltage is over 3V from output Voltage.

(*2) Adjust external resistance (Please refer to 'chart 1' in page 3.)

(*3) Not contain the spike noise.

TEST CIRCUIT DIAGRAM



*1 R1, R2 (tolerance 1%), R3(tolerance 5%),

Chart 1

External Resistance		value of resistance		
		R1	R2	R3
Output voltage	12V	47k ohm	2.7k ohm	1k ohm
	5V	16k ohm	2.4k ohm	1k ohm
	3.3V	7.5k ohm	3.3k ohm	1k ohm

$$V_o = (R_1 + R_2 + 3900) \times 2.26 \times 10^{-4}$$

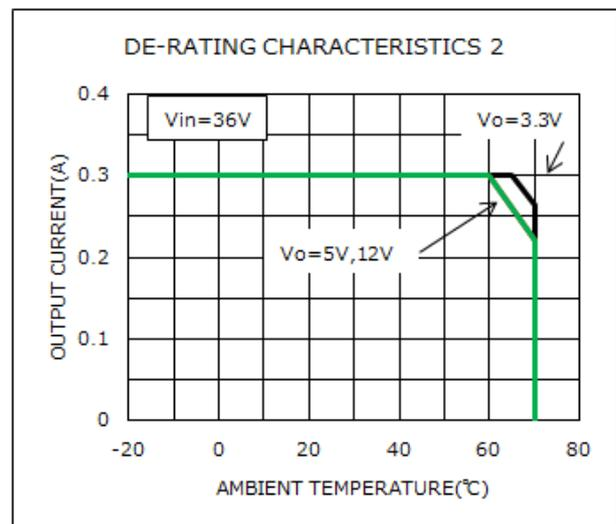
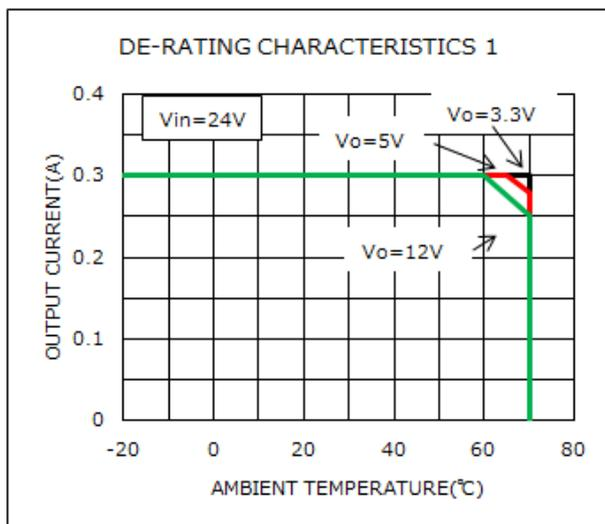
Maximum value of R1+R2 must be 50kohm.

Minimum value of R1+R2 must be 10.7kohm

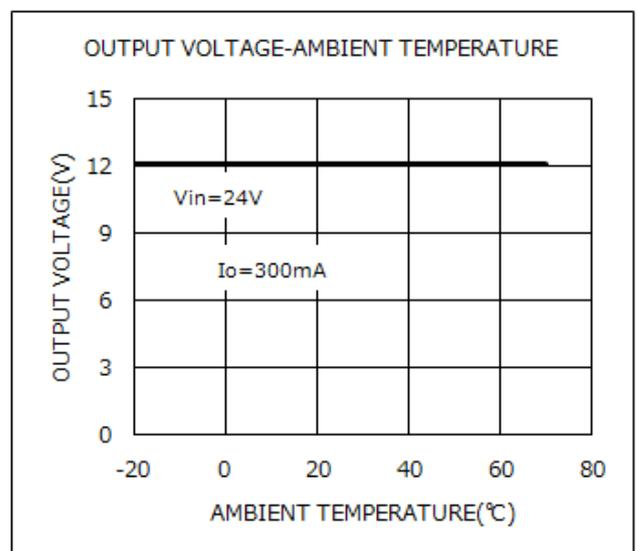
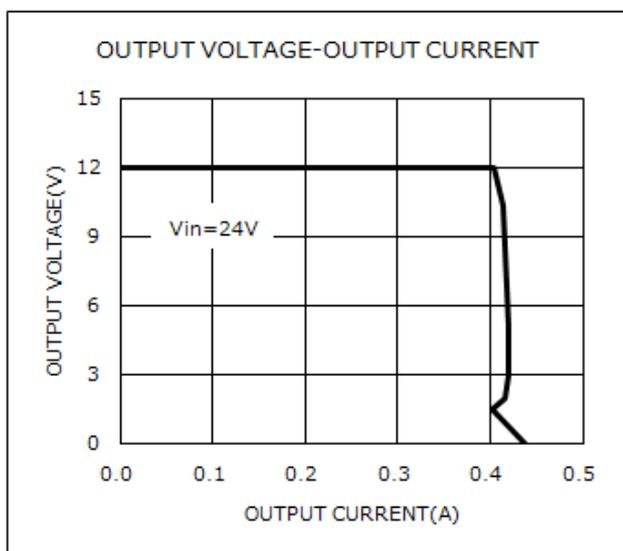
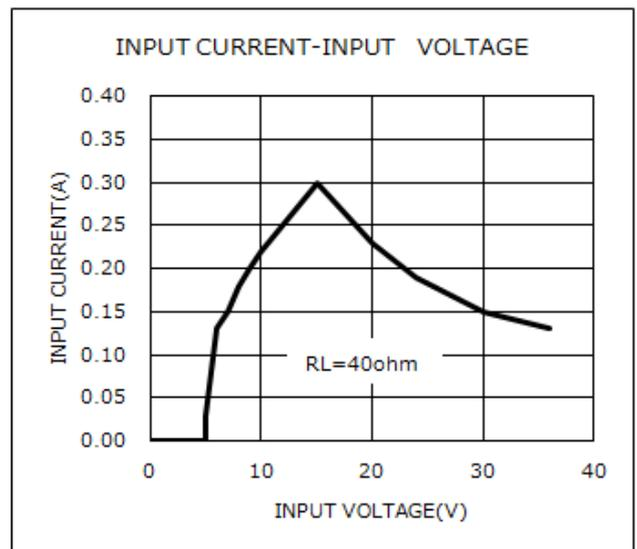
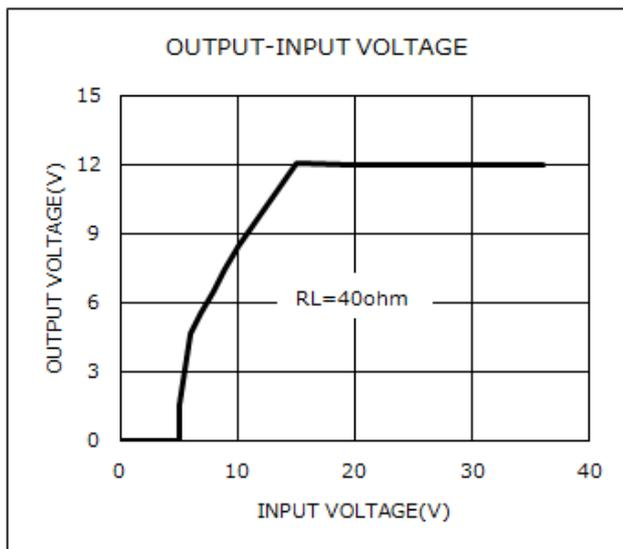
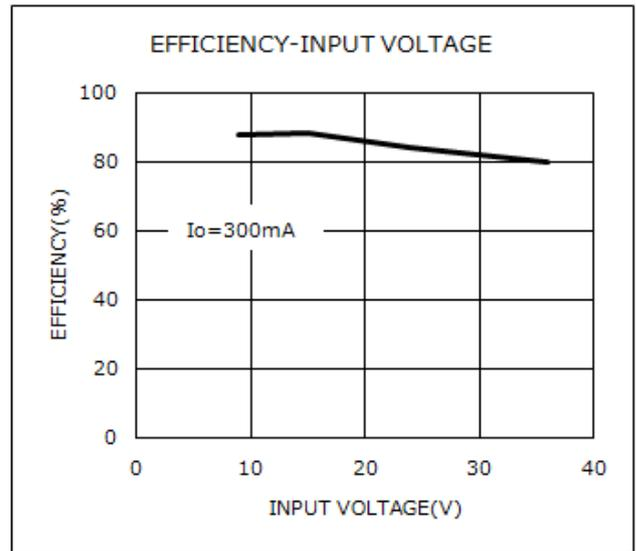
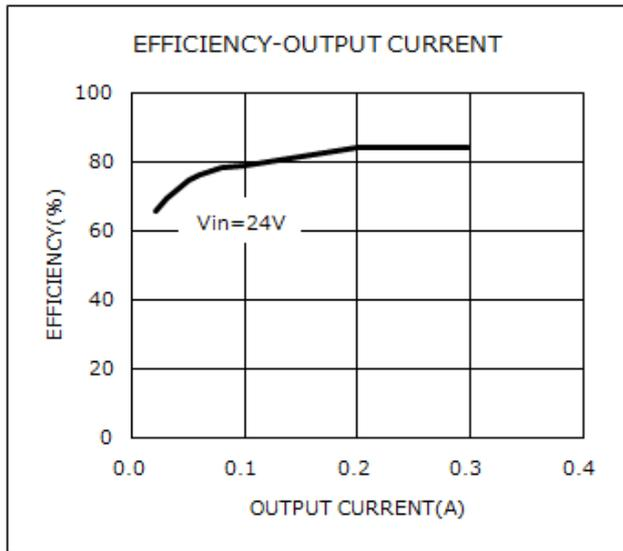
*2 Please use electrolytic capacitor for the output side.

Please set the total distance to the capacitor from output pin(6pin,3pin) within the 40mm.

DE-RATING CHARACTERISTICS

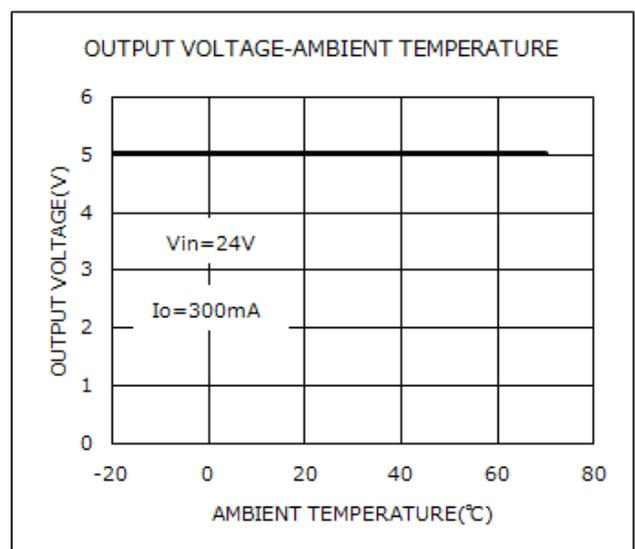
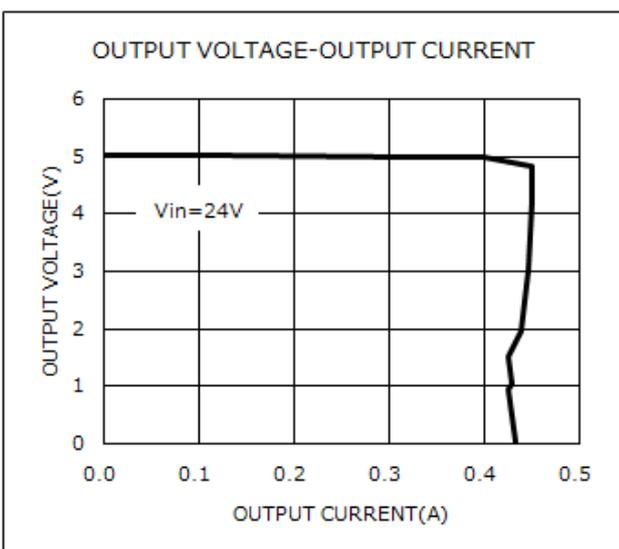
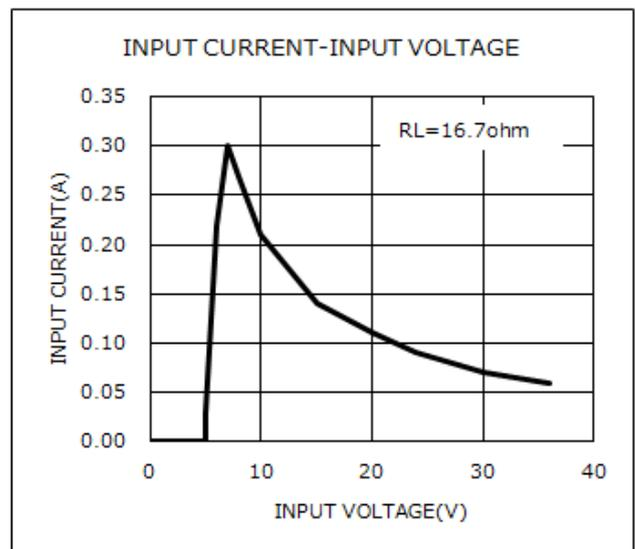
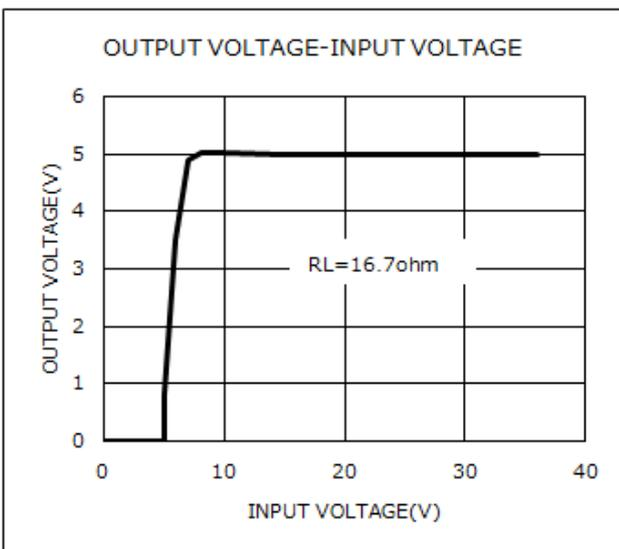
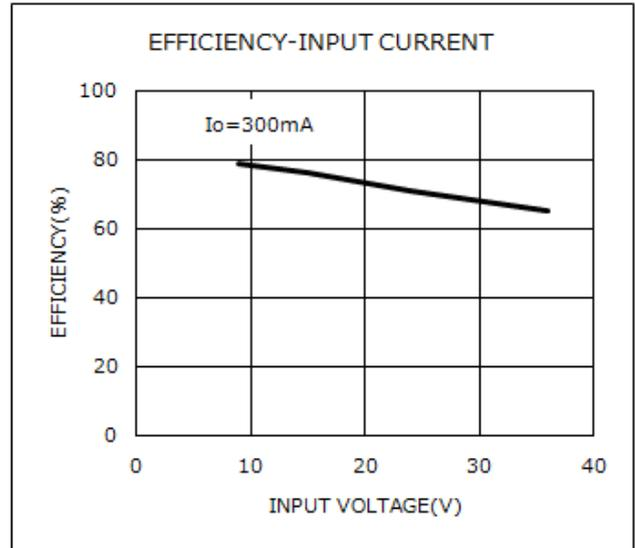
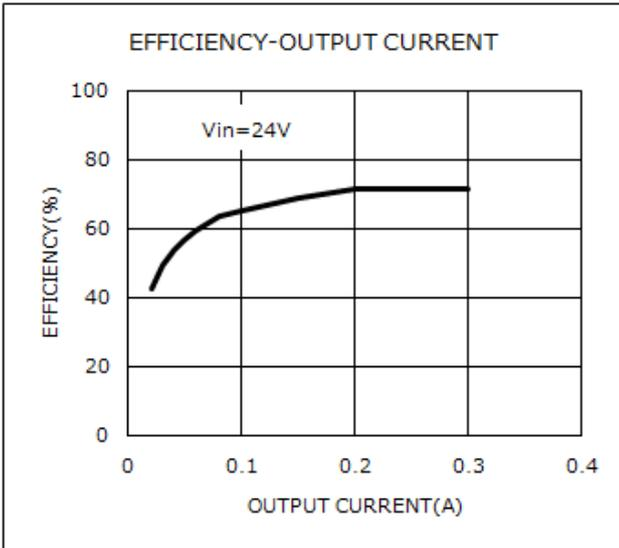


TYPICAL CHARACTERISTICS (Vo=12V) (Ta=25°C)

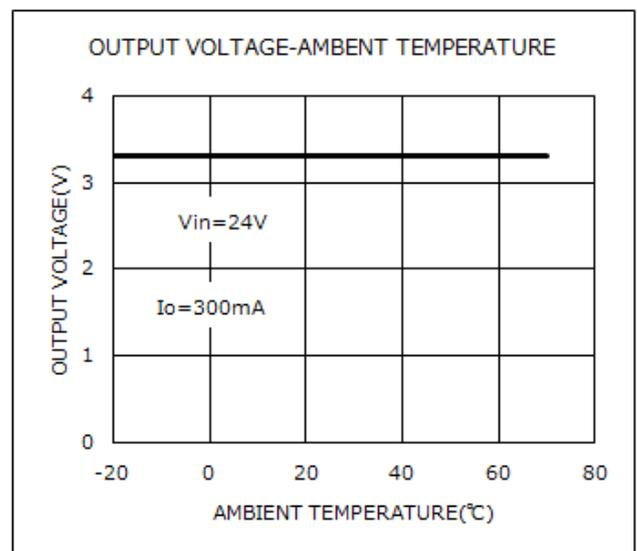
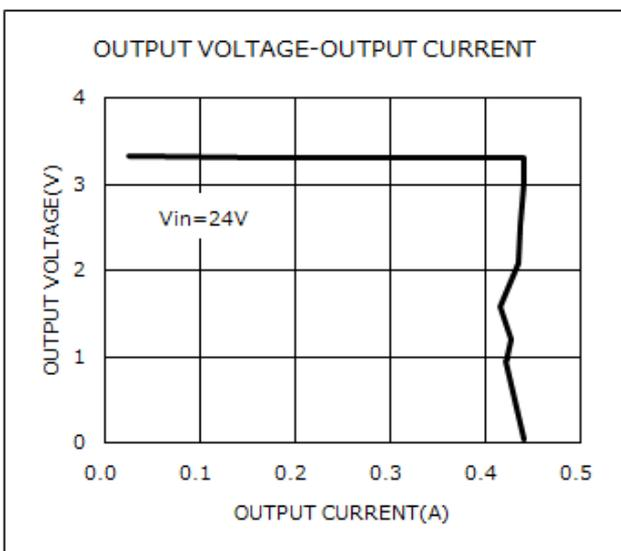
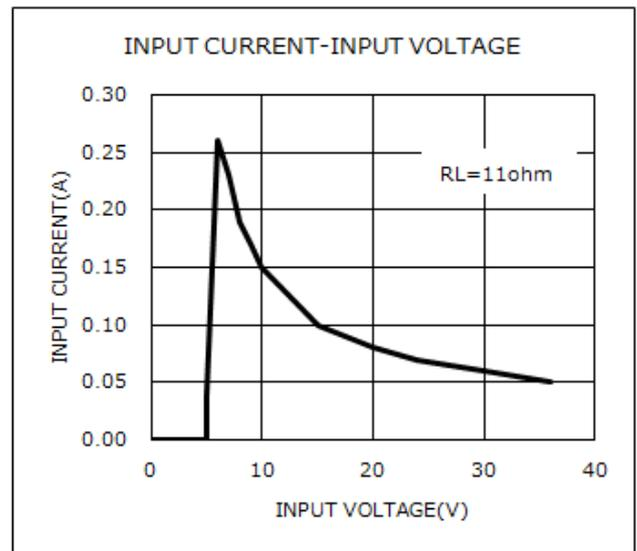
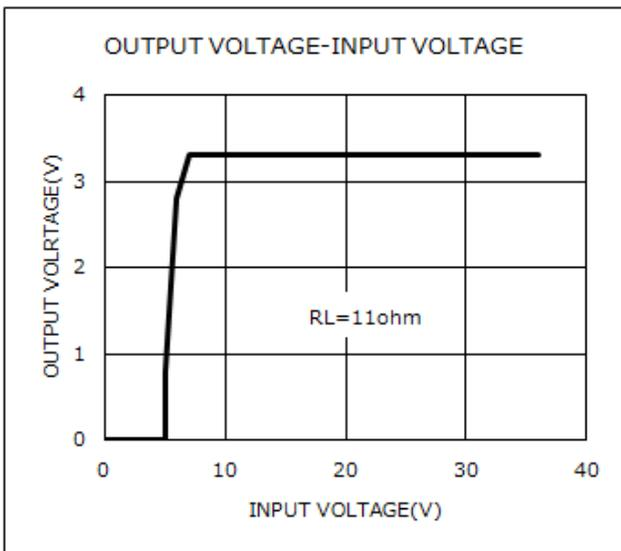
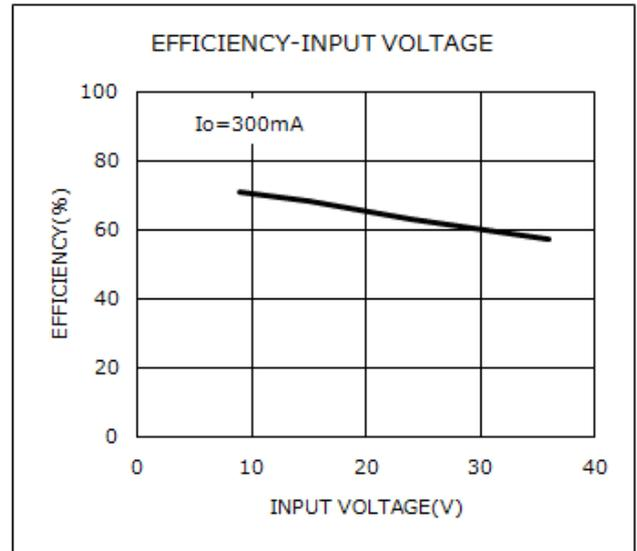
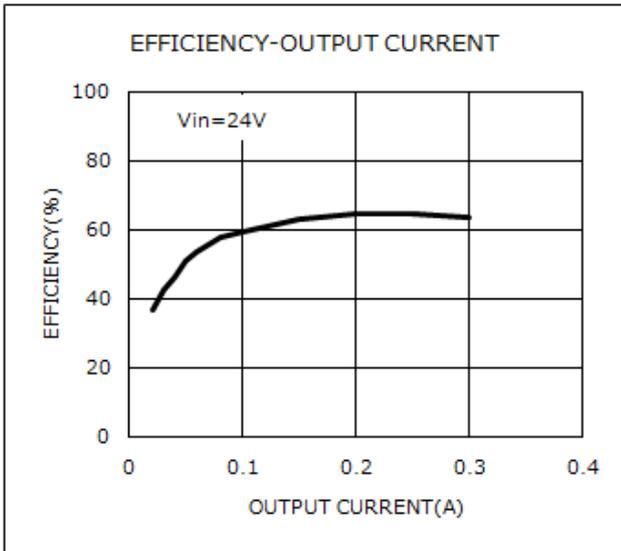


NON-ISOLATED TYPE DC-DC CONVERTER

TYPICAL CHARACTERISTICS (Vo=5V) (Ta=25°C)



TYPICAL CHARACTERISTICS (Vo=3.3V) (Ta=25°C)



NON-ISOLATED TYPE DC-DC CONVERTER

FOR SAFETY USING

Great detail and careful attention are given to the production activity of Hics, such as the development, the quality of production, and in its reliability. However the reliability of Hics depends not only on their own factors but also in their condition of usage. When handling Hics, please note the following cautions.

CAUTIONS	
Packing	The materials used in packing Hics can only withstand normal external conditions. When exposed to outside shocks, rain and certain environmental contaminants, the packing materials will deteriorates. Please take care in handling.
Carrying	<ol style="list-style-type: none"> 1) Don't stack boxes too high. Avoid placing heavy materials on boxes. 2) Boxes must be positioned correctly during transportation to avoid breakage. 3) Don't throw or drop boxes. 4) Keep boxes dry. Avoid rain or snow. 5) Minimal vibration and shock during transportation is desirable.
Storage	<p>When storing Hics, please observe the following notices or possible deterioration of their electrical characteristics, risk of solderability, and external damage may occur.</p> <ol style="list-style-type: none"> 1) Devices must be stored where fluctuation of temperature and humidity is minimal, and must not be exposed to direct sunlight. Store at the normal temperature of 5 to 30 degrees Celsius with humidity at 40 to 60%. 2) Avoid locations where corrosive gasses are generated or where much dust accumulates. 3) Storage cases must be static proof. 4) Avoid putting weight on boxes.
Extended storage	When extended storage is necessary, Hics must be kept non-processed. When using Hics which have been stored for more than one year or under severe conditions, be sure to check that the exterior is free from flaw and other damages.
Maximum ratings	To prevent any electrical damages, use Hics within the maximum ratings. The temperature, current, voltage, etc. must not exceed these conditions.
Polarity	To protect Hics from destruction and deterioration due to wrong insertion, make sure of polarity in inserting leads into the board holes, conforming to the external view for the terminal arrangement.



Marketing division, Marketing planning department

6-41 Tsukuba, Isahaya, Nagasaki, 854-0065 Japan

Keep safety first in your circuit designs!

- ISAHAYA Electronics Corporation puts the maximum effort into making semiconductor products better and more reliable, but there is always the possibility that trouble may occur with them. Trouble with semiconductors may lead to personal injury, fire or property damage. Remember to give due consideration to safety when making your circuit designs, with appropriate measures such as (1)placement of substitutive, auxiliary circuits, (2)use of non-flammable material or (3)prevention against any malfunction or mishap.

Notes regarding these materials

- These materials are intended as a reference to our customers in the selection of the ISAHAYA products best suited to the customer's application; they don't convey any license under any intellectual property rights, or any other rights, belonging to ISAHAYA Electronics Corporation or a third party.
- ISAHAYA Electronics Corporation assumes no responsibility for any damage, or infringement of any third party's rights, originating in the use of any product data, diagrams, charts or circuit application examples contained in these materials.
- All information contained in these materials, including product data, diagrams and charts, represent information on products at the time of publication of these materials, and are subject to change by ISAHAYA Electronics Corporation without notice due to product improvements or other reasons. It is therefore recommended that customers contact ISAHAYA Electronics Corporation or an authorized ISAHAYA products distributor for the latest product information before purchasing a product listed herein.
- ISAHAYA Electronics Corporation products are not designed or manufactured for use in a device or system that is used under circumstances in which human life is potentially at stake. Please contact ISAHAYA Electronics Corporation or an authorized ISAHAYA products distributor when considering the use of a product contained herein for any specific purposes, such as apparatus or systems for transportation, vehicular, medical, aerospace, nuclear, or undersea repeater use.
- The prior written approval of ISAHAYA Electronics Corporation is necessary to reprint or reproduce in whole or in part these materials.
- If these products or technologies are subject to the Japanese export control restrictions, they must be exported under a license from the Japanese government and cannot be imported into a country other than the approved destination. Any diversion or re-export contrary to the export control laws and regulations of Japan and/or the country of destination is prohibited.
- Please contact ISAHAYA Electronics Corporation or an authorized ISAHAYA products distributor for further details on these materials or the products contained therein.